
# **COVID-19 outcomes and** vaccination to SARS-CoV-2 in Siponimod treated patients: clinical trial and real-world evidence

# Herbert Schreiber<sup>1</sup>, Olaf M. Hoffmann<sup>2</sup>, Cordula Weiss<sup>3</sup>, Veronika E. Winkelmann<sup>3</sup>, Tobias Bopp<sup>4</sup>, Tjalf Ziemssen<sup>5</sup>

<sup>1</sup>Neurological Practice Center, Ulm, Germany; <sup>2</sup>Department of Neurology, St. Josefs-Krankenhaus, Potsdam, Germany; <sup>3</sup>Novartis Pharma GmbH, Nuremberg, Germany; <sup>4</sup>Institute for Immunology, University Medical Center, Mainz, Germany; <sup>5</sup>Center of Clinical Neuroscience, Dresden University of Technology, Dresden, Germany

## CONCLUSIONS

- The response to SARS-CoV-2 mRNA vaccination was studied in the AMA-VACC clinical trial. According to the non-interventional AMASIA study, most patients receive mRNA vaccines in the real-world scenario, highlighting the importance of the AMA-VACC results.
- Over 80% of SPMS patients on siponimod developed an immune response to SARS-CoV-2 mRNA vaccination following a booster dose approximately 6 months after the second initial vaccination.
- Compared to the clinical trial AMA-VACC, fewer vaccinations were reported in the AMASIA study. However, the pattern of COVID-19 (breakthrough) infections was similar between the participants in the two studies, although fewer vaccinations were reported in the observational study AMASIA.
- Most COVID-19 infections were mild and moderate and occurred during the Omicron waves, in line with what was observed for the general population.
- Overall, observed COVID-19 infections, severity and duration of infection as well as SARS-CoV-2 vaccination characteristics are comparable to trends obsvered in the **Q** general population. The observation of this analysis support vaccination and booster vaccination of siponimod-treated patients.



/isit the web at: <u>https://bit.ly/ean2023</u>

Copies of this poster obtained through QR (Quick Response) code are for personal use only and may not be reproduced without written permission of the authors



# INTRODUCTION

- response

# **METHODS**

- (Fig. 1).
- part of clinical routine.
- tests\*.

\*Neutralizing antibodies were analyzed utilizing the cPassTMSARS-CoV-2 Neutralization Antibody Detection Kit from GenScriptUSA Inc (L00847)


Figure	<b>1. AN</b>
Vicite	Screenin

r	
U	p t
nent	ſ
Cohort 1	

Cohort 2 Cohort 3

mRNA vaccination

- (Fig. 2).



# RESULTS

MS diagnosis.

**REFERENCES: 1.** Negahdaripour et al. (2021) Int Immunopharmacol 99:108021. **2**. Bigaut et al. (2021) Neurol Neuroimmunol Neuroinflamm. 8(5):e1055. **3.** Ziemssen et al, AAN 2023 P12.004 4. Data on 14-day notification rate of new COVID-19 cases and deaths (europa.eu) (last accessed on April 7th 2023) 5. Tolksdorf K, Loenenbach A, Buda S: Dritte Aktualisierung der "Retrospektiven Phaseneinteilung der COVID-19-Pandemie in Deutschland" Epid Bull 2022;38:3-6

Treatment with immunomodulators may increase the risk of infection. During the SARS-CoV-2 pandemic and once vaccines became available, the question arose whether or not patients with multiple sclerosis (MS) would mount a sufficient immune

Although evidence on the effect of SARS-COV-2 vaccinations in multiple sclerosis patients receiving immunomodulating treatment is growing, immune response of SPMS patients treated with S1PR modulators has not been systematically analyzed.<sup>1,2</sup>

For this analysis, we compared (1) infection dynamics of COVID-19 in MS patients treated with Siponimod and (2) coordination of SARS-CoV-2 vaccination in a clinical trial (AMA-VACC) vs. a real-world setting (AMASIA).

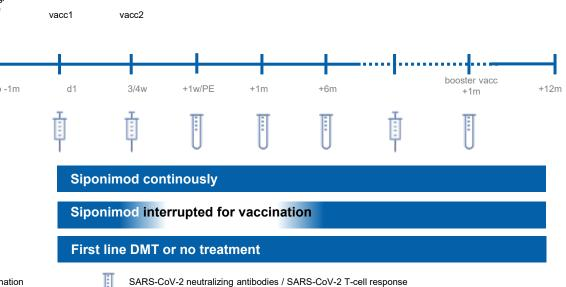
• AMA-VACC is a clinical three-cohort, prospective, open-label trial with 41 MS patients enrolled at 10 sites in Germany.

(SP)MS patients without previous or acute SARS-CoV-2 infection currently treated with siponimod or a first line DMT (glatirameracetate, dimethylfumarate, beta-interferons, teriflunomide) or no current therapy as part of clinical routine were eligible to participate

Participants received SARS-CoV-2 mRNA vaccinations independently of this study as

Neutralizing antibodies and SARS-CoV-2 reactive T-cells were analyzed with specific

#### **MA-VACC** Trial Design



d, day; DMT, disease modifying therapy; m, month; PE, primary endpoint; v, visit; w, week.

• AMASIA is a non-interventional study which will provide real-world evidence on the long-term effectiveness and safety of siponimod as well as its impact on quality of life

• 679 Siponimod-treated SPMS patients were enrolled in the study and are documented for 2 - 3 years. In this interim analysis 670 patients were included in the analysis.

SARS-CoV-2 infections and/or vaccinations could be routinely documented by the physicians as adverse event or concomitant treatment.

### Figure 2. AMASIA Study Design

Optional documentation of basic parameters

#### Demographics and baseline information

• Patients from the real-world study AMASIA were comparable to patients included in the clinical trial AMA-VACC in terms of age, sex ratio, diagnosis and time since first

- AMA-VACC Cohort 3 (patients treated with first line DMT or receiving no current treatment) were slightly younger and had a shorter disease history. However, time on current treatment was longer than compared to Cohort 1 or 2 of the AMA-VACC trial as well as compared to the AMASIA real-world population.
- In the further analyses, cohort 3 is neglected because only cohorts 1 and 2 can be compared with the AMASIA study due to receiving the same treatment, Siponimod.

#### Table 1 Baseline Characteristics

	Clinical Trial AMA-VACC			Real world study
Study and Variables*	Cohort 1 – siponimod continuously	Cohort 2 – siponimod interrupted for vaccination	Cohort 3 – first line DMT / no current treatment	AMASIA
N	17	4	20	670°
Age, years	56 [42; 66]	56 [53; 58]	51 [22; 71]	55 [27; 78]
Sex, female, n (%)	13 (76.5)	3 (75.0)	16 (80.0)	459 (68.5)
MS diagnosis, n (%) SPMS, active SPMS	17 (100.0) -	4 (100.0) -	2 (10.0) 12 (60.0)	670 (100.0) -
RRMS, active RRMS MS, not specified	-	-	6 (30.0) -	-
Time since first MS diagnosis, years	15.06 [5.4; 30.9]	17.60 [3.4; 25.0]	9.13 [3.2; 37.9]	17.3 [0.1; 47.1]
<b>MS treatment, n (%)</b> Siponimod Glatirameracetate Interferon Teriflunomide No current therapy	17 (100.0) - - - -	4 (100.0) - - - -	- 6 (30.0) 3 (15.0) 7 (35.0) 4 (20.0)	670 (100.0) - - -
Time on current treatment, years	0.63 [0.1; 0.9]	0.34 [0.2; 0.5]	4.33 [2.8; 22.1]	1.0 [0.0; 2.4]

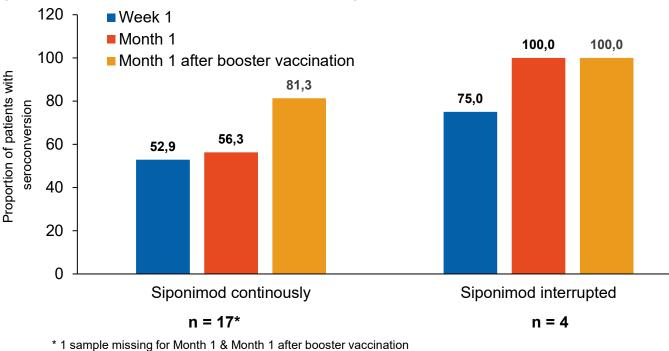
' if not indicated otherwise, data are presented as median [min; max]

 $^{\circ}$  3 patients participating in the AMASIA trial switched to the AMA-VACC trial for the duration of AMA-VACC. their data is recorded for both datasets

#### Vaccination Characteristics and Development of SARS-CoV-2 neutralizing antibodies

- Administration regimes of SARS-CoV-2 vaccines are detailed in Tab 2. All patients in the AMA-VACC trial received mRNA vaccination, (Tab. 2) as well as most AMASIA patients. However, vaccination of any kind was only documented for around 30% for participants of the observational AMASIA study. Booster vaccinations were given approximately 6 months after the second initial vaccination.
- In the AMA-VACC trial, neutralizing antibodies could be detected 1 month after booster vaccination in 81% of continuously treated siponimod patients (Fig. 3)<sup>3</sup>.

#### Figure 3. Development of neutralizing antibodies (AMA-VACC trial)



#### **COVID-19 Infection Characteristics and Dynamics**

- Characteristics of documented COVID-19 infections are shown in Tab. 3. The median duration of infection was similar between both trials and most patients experienced full recovery.
- Similar to the general population<sup>3</sup> most COVID-19 cases in both trials occurred during the Omicron Waves<sup>4</sup> (Fig.4). As all patients in the AMA-VACC trial received their vaccination in the trial, the shown COVID-19 infections are considered breakthrough infections.

DISCLOSURES:

Herbert Schreiber has received research grants and honoraria from Almirall, Bayer Healthcare, Biogen, Merck, Novartis, Roche and Teva Olaf M. Hoffmann served on scientific advisory boards and/or received speaker honoraria from Bayer Healthcare, Biogen, Bristol Myers Squibb/Celgene, Merck, Novartis, Roche, Sandoz, Sanofi, Teva; received financial support for research activities from Biogen, Novartis, and Sanofi. Cordula Weiss and Veronika E. Winkelmann are employees of the Novartis Pharma GmbH, Nuremberg, Germany Tobias Bopp has received consulting fee and honoraria for lectures from Biogen, Celgene, Merck, Novartis, Pathios Therapeutics, Roche, Sanofi Genzyme, Teva. Tjalf Ziemssen has received research support, consulting fee, and honoraria for lectures from Alexion, Biogen, Celgene, Merck, Novartis, Roche, Sanofi, Teva. Funding source: This study was sponsored by Novartis Pharma GmbH.

#### **Table 2. Vaccination Characteristics**

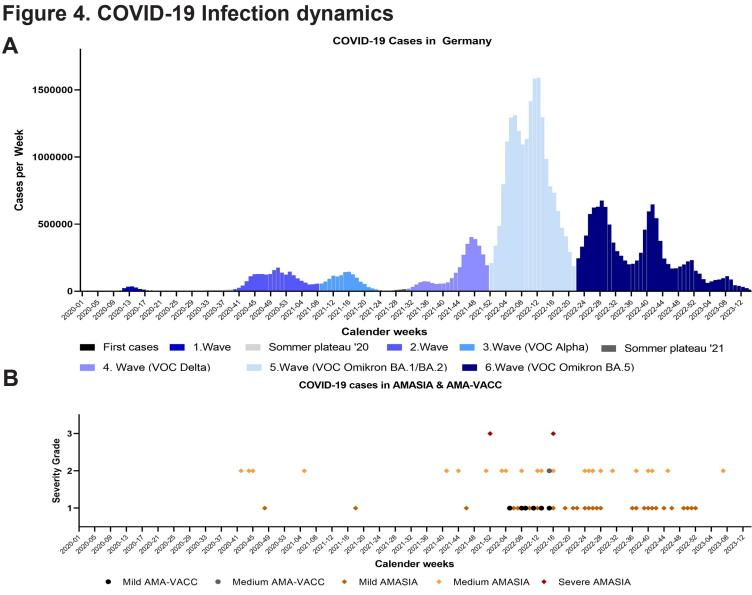
	Clinical Trial	Real world study		
Study and Variables*	Cohort 1 – siponimod continuously	Cohort 2 – siponimod interrupted for vaccination	AMASIA 670°	
N	17	4		
Vaccination, n (%) 1st				
(BioNTech   Moderna   other   unknown )	16 (94.1)   1 (5.9)   -   -	4 (100.0) -  - -	161 (24.0)   14 (2.1)   52 (7.8)   452 (66.1)	
2nd (BioNTech   Moderna   other   unknown)	16 (94.1)   1 (5.9)   -   -	4 (100.0)   -   -   -	144 (21.5)   12 (1.8)   24 (3.6)   499 (73.1)	
Booster (BioNTech   Moderna   other   no booster documented)	11 (64.7)   5 (29.4)   1 (5.9)   -	2 (50.0)  2(50.0)   -   -	67 (10.0)   20 (3.0)   11 (1.6)   581 (85.4)	
Additional booster vaccinations	na	na	4th Booster: 20 (2.9) 5th Booster: 3 (0.4)	
Vaccination time interval 1st to 2nd vaccination (days)	41.0 [21; 42]	36.5 [21; 42]	43 [13; 86]	
2nd vaccination to booster (months)	5.74 [4.95; 7.41]	6.44 [5.38; 6.89]	6.2 [1.6; 18.1]	

if not indicated otherwise, data are presented as median [min; max] ° 3 patients participating in the AMASIA trial switched to the AMA-VACC trial for the duration of AMA-VACC, their data is recorded for both datasets.

#### Table 3. COVID-19 infection characteristics

		Real world study
Cohort 1 – siponimod continuously	Cohort 2 – siponimod interrupted for vaccination	AMASIA
17	4	670°
4	0	93^
12 [10;17]	na	14 [1; 86]
3   1   0	na	58   32   2
4	na	87**
	siponimod continuously 17 4 12 [10;17] 3   1   0	Cohort 1 - siponimod continuouslysiponimod interrupted for vaccination1744012 [10;17]na3   1   0na

na = not applicable; \* if not indicated otherwise, data are presented as median [min; max]; ° 3 patients participating in the AMASIA trial switched to the AMA-VACC trial for the duration of AMA-VACC, their data is recorded for both datasets; ^ For 5 patients more than one infection was documented; \*\* For 6 cases no outcome of COVID-19 infection was documented.



A) COVID-19 Cases shown per calender week reported in Germany from the EDCC database, different waves and variants of concern are color-coded B) COVID-19 cases in the AMASIA and AMA-VACC shown per calender week and severity according to CTCAE grading (1-5, 1 mild, 2 medium, 3 severe, 4 life-threatening, 5 death). Only patients for which a start date of infection was documented are shown here. If only month of infection was given, patients are depicted for the calender week which included the 15th.